

# **TRB142**

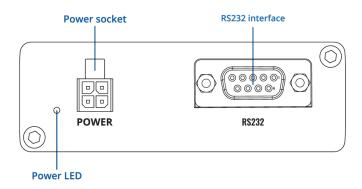
v1.0



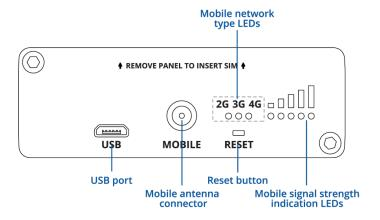


### **HARDWARE**

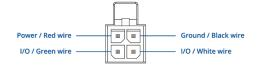
### **FRONT VIEW**



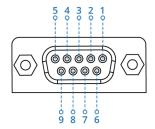
#### **BACK VIEW**



#### **POWER SOCKET PINOUT**



### **RS232 CONNECTOR PINOUT**





# **FEATURES**

## Mobile

Mobile module	4G LTE Cat 1 up to 10 DL/5 UL Mbps; 3G up to 384 DL/384 UL kbps; 2G up to 296 DL/236.8 UL kbps	
3GPP Release	Release 12	
Status	IMSI, ICCID, operator, operator state, data connection state, network type, bandwidth, connected band, signal strength (RSSI), SINR, RSRP, RSRQ, EC/IO, RSCP, data sent/received, LAC, TAC, cell ID, ARFCN, UARFCN, EARFCN, MCC, and MNC	
SMS	SMS status, SMS configuration, EMAIL to SMS, SMS to EMAIL, SMS to HTTP, SMS to SMS, scheduled SMS, SMS autoreply, SMPP	
USSD	Supports sending and reading Unstructured Supplementary Service Data messages	
Block/Allow list	Operator block/allow list (by country or separate operators)	
Multiple PDN	Possibility to use different PDNs for multiple network access and services	
Band management	Band lock, Used band status display	
SIM PIN code management	SIM PIN code management enables setting, changing, or disabling the SIM card's PIN	
APN	Auto APN	
Bridge	Direct connection (bridge) between mobile ISP and device on LAN	
Passthrough	Gateway assigns its mobile WAN IP address to another device on LAN	



## Network

Static routing	
TCP, UDP, IPv4, IPv6, ICMP, NTP, DNS, HTTP, HTTPS, FTP, SMTP, SSL v3, TLS, ARP, VRRP, PPP, PPPoE, UPNP, SSH, DHCP, Telnet, SMPP, SNMP, MQTT	
H.323 and SIP-alg protocol NAT helpers, allowing proper routing of VoIP packets	
Ping Reboot, Wget Reboot, Periodic Reboot, LCP and ICMP for link inspection	
Port forward, traffic rules, custom rules, TTL target customisation	
View all your Firewall statistics, rules, and rule counters	
View device ports, enable and disable each of them, turn auto-configuration on or off, change their transmission speed, and so on	
Visual representation of your network, showing which devices are connected to which other devices	
Static and dynamic IP allocation, DHCP relay, DHCP server configuration, status, static leases: MAC with wildcards	
Traffic priority queuing by source/destination, service, protocol or port, WMM, 802.11e	
Supported >25 service providers, others can be configured manually	
DNS over HTTPS proxy enables secure DNS resolution by routing DNS queries over HTTPS	
Mobile, VRRP, Wired options, each of which can be used as an automatic Failover	
Possibility to mount remote file system via SSH protocol	
Real-time monitoring, wireless signal charts, traffic usage history	





# **Security**

Authentication	Pre-shared key, digital certificates, X.509 certificates, TACACS+, Internal & External RADIUS users authentication, IP & login attempts block, time-based login blocking, built-in random password generator
Firewall	Preconfigured firewall rules can be enabled via WebUI, unlimited firewall configuration via CLI, DMZ, NAT, NAT-T, NAT64
Attack prevention	DDOS prevention (SYN flood protection, SSH attack prevention, HTTP/HTTPS attack prevention), port scan prevention (SYN-FIN, SYN-RST, X-mas, NULL flags, FIN scan attacks)
VLAN	Port and tag-based VLAN separation
Mobile quota control	Mobile data limit, customizable period, start time, warning limit, phone number
WEB filter	Blacklist for blocking out unwanted websites, Whitelist for specifying allowed sites only
Access control	Flexible access control of SSH, Web interface, CLI and Telnet
SSL certificate generation	Let's Encrypt and SCEP certificate generation methods



### **VPN**

Multiple clients and a server can run simultaneously, 27 encryption methods  DES-CBC 64, RC2-CBC 128, DES-EDE-CBC 128, DES-EDE3-CBC 192, DESX-CBC 192  BF-CBC 128, RC2-40-CBC 40, CAST5-CBC 128, RC2-64-CBC 64, AES-128-CBC 128	
AES-128-CFB 128, AES-128-CFB1 128, AES-128-CFB8 128, AES-128-OFB 128, AES-128-GCM 128, AES-192-CFB 192, AES-192-CFB1 192, AES-192-CFB 192, AES-192-CFB 192, AES-192-CFB 192, AES-192-CFB 192, AES-192-CFB 256, AES-256-CFB 256, AES	
XFRM, IKEv1, IKEv2, with 14 encryption methods for IPsec (3DES, DES, AES128, AES192, AES256, AES128GCM8, AES192GCM8, AES256GCM8, AES128GCM12, AES192GCM12, AES256GCM12, AES128GCM16, AES192GCM16, AES256GCM16)	
GRE tunnel, GRE tunnel over IPsec support	
Client/Server instances can run simultaneously, L2TPv3, L2TP over IPsec support	
Proxy designed to add TLS encryption functionality to existing clients and servers without any changes in the program's code	
Method of building scalable IPsec VPNs, Phase 2 and Phase 3 and Dual Hub support	
SSTP client instance support	
ZeroTier VPN client support	
WireGuard VPN client and server support	
Tinc offers encryption, authentication and compression in it's tunnels. Client and server support.	
Client, Server	
TCP	
Server, Client	
TCP, RTU(RS232)	
MODBUS TCP custom register block requests, which read/write to a file inside the router, and can be used to extend MODBUS TCP Client functionality	
8-bit: INT, UINT; 16-bit: INT, UINT (MSB or LSB first); 32-bit: float, INT, UINT (ABCD (big-endian), DCBA (little-endian), CDAB, BADC), HEX, ASCII	





### **DATA TO SERVER**

Protocol HTTP(S), MQTT, Azure MQTT		
Data to server	Extract parameters from multiple sources and different protocols, and send them all to a single server; Custom LUA scripting, allowing scripts to utilize the router's Data to server feature	
MQTT Gateway		
Modbus MQTT Gateway	Allows sending commands and receiving data from MODBUS Server through MQTT broker	
DNP3		
Supported modes	Station, Outstation	
Supported connection	TCP, RTU(RS232)	
DLMS/COSEM		
DLMS Support	DLMS - standard protocol for utility meter data exchange	
Supported modes	Client	
Supported connection types	TCP, RTU(RS232)	
API		
Teltonika Networks Web API (beta) support	Expand your device's possibilities by using a set of configurable API endpoints to retrieve or change data. For more information, please refer to this documentation: <a href="https://developers.teltonika-networks.com">https://developers.teltonika-networks.com</a>	



# **Monitoring & Management**

3 3		
WEB UI	HTTP/HTTPS, status, configuration, FW update, CLI, troubleshoot, multiple event log servers, firmware update availability notifications, event log, system log, kernel log, Internet status	
FOTA	Firmware update from server, automatic notification	
SSH	SSH (v1, v2)	
SMS	SMS status, SMS configuration	
Call	Reboot, Status, Mobile data on/off, Output on/off, answer/hang-up with a timer	
TR-069	OpenACS, EasyCwmp, ACSLite, tGem, LibreACS, GenieACS, FreeACS, LibCWMP, Friendly tech, AVSystem	
MQTT	MQTT Broker, MQTT publisher	
SNMP	SNMP (v1, v2, v3), SNMP Trap, Brute force protection	
JSON-RPC	Management API over HTTP/HTTPS	
RMS	Teltonika Remote Management System (RMS)	
IoT Platforms		
ThingWorx	Allows monitoring of: WAN Type, WAN IP, Mobile Operator Name, Mobile Signal Strength, Mobile Network Type	
Cumulocity - Cloud of Things	Allows monitoring of: Device Model, Revision and Serial Number, WAN Type and IP, Mobile Cell ID, ICCID, IMEI, Connection Type, Operator, Signal Strength. Has reboot and firmware upgrade actions	
Azure IoT Hub	Can be configured with Data to Server to send all the available parameters to the cloud. Has Direct method support which allows to execute RutOS API calls on the IoT Hub. Also has Plug and Play integration with Device Provisioning Service that allows zero-touch device provisioning to IoT Hubs	
AWS IoT Core	Utility to interact with the AWS cloud platform. Jobs Support: Call the device's API using AWS Jobs functionality	
System Characteristics		
CPU	ARM Cortex-A7 1.2 GHz	
RAM	128 MB, DDR2	
FLASH storage	512 MB, SPI Flash	



Firmware /	Config	guration
rii iiiwai e /	Coming	jui auvii

WEB UI	Update FW from file, check FW on server, configuration profiles, configuration backup	
FOTA	Update FW	
RMS	Update FW/configuration for multiple devices at once	
Keep settings	Update FW without losing current configuration	
Factory settings reset	A full factory reset restores all system settings, including the IP address, PIN, and use data to the default manufacturer's configuration	
FIRMWARE CUSTOMISATION		
Operating system	RutOS (OpenWrt based Linux OS)	
Supported languages	Busybox shell, Lua, C, C++, and Python in Package manager	
Development tools	SDK package with build environment provided	
GPL customization	You can create your own custom, branded firmware and web page application by changing colours, logos, and other elements in our firmware to fit your or your clients needs	
Package Manager	The Package Manager is a service used to install additional software on the device	
Input / Output		
Configurable I/O	2 x Configurable Inputs/Outputs. Digital input 0 - 5 V detected as logic low, 8 - 30 V detected as logic high. Open collector	
	Configurable I/O output, max output 30 V, 300 mA. Configurable Inputs/Outputs are not available in TRB142*2****	
Output control	HTTP POST/GET, Schedule	
Events	Email, RMS, SMS	
I/O juggler	Allows to set certain I/O conditions to initiate event	
Power		
Connector	4-pin industrial DC power socket	
Input voltage range	9 – 30 VDC, reverse polarity protection; surge protection >31 VDC 10us max	
Power consumption	< 5 W	



# **Physical Interfaces**

I/O's	2 x Configurable I/O pins on 4 pin power connector (I/O not available in TRB142*2****)	
Status LEDs	3 x connection type status LEDs, 5 x connection strength LEDs, 1 x Power LED	
SIM	1 x SIM slot (Mini SIM – 2FF), 1.8 V/3 V	
Power	1 x 4-pin power connector	
Antennas	1 x SMA for LTE	
USB	1 x Virtual network interface via micro USB	
RS232	1 x DB9 socket	
Reset	Reboot/User default reset/Factory reset button	
Physical Specification		
Casing material	Aluminium housing	
Dimensions (W x H x D)	74.5 x 25 x 64.4 mm	
Weight	135 g	
Mounting options	DIN rail, wall mount, flat surface (all require additional kit)	
Operating Environment		
Operating temperature	-40 °C to 75 °C	
Operating humidity	10% to 90% non-condensing	
Ingress Protection Rating	IP30	
Regulatory & Type Approvals		
Regulatory	CE, UKCA, EAC, UCRF, ANRT, Kenya, ICASA, Anatel, Arcotel, NOM, RCM, Giteki, NTC SRRC, NAL, NBTC, CB	
Operator	Deutsche Telekom AG	



# **EMC Emissions & Immunity**

Standards	Draft EN 301 489-1 V2.2.0	
	Draft EN 301 489-52 V1.1.0	
ESD	EN 61000-4-2:2009	
Radiated Immunity	EN IEC 61000-4-3:2006 + A1:2008 + A2:2010	
EFT	EN 61000-4-4:2012	
Surge Immunity (AC Mains Power Port)	EN 61000-4-5:2014	
cs	EN 61000-4-6:2014	
DIP	EN 61000-4-11:2004	
RF		
Standards	EN 301 511 V12.5.1	
	EN 301 908-1 V13.1.1	
	EN 301 908-2 V13.1.1	
	EN 301 908-13 V13.1.1	
Safety		
Standards	<b>CE</b> : EN 62368-1:2014 + A11:2017, EN IEC 62232:2020, EN 50385:2017	
	UL/CSA Safety: UL 62368-1 (3rd Ed., Rev. December 13, 2019),	
	CAN/CSA C22.2 No. 62368-1:19 (3rd Ed., Rev. December 13, 2019)	
	<b>RCM</b> : AS/NZS 62368.1:2018	
	<b>CB</b> : IEC 62368-1:2018	

Copyright © 2025, UAB TELTONIKA NETWORKS. Specifications and information given in this document are subject to change by UAB TELTONIKA NETWORKS without prior notice.



## **ORDERING**

#### **STANDARD PACKAGE\***













- TRB142
- 9 W PSU
- 1x Mobile antenna (magnetic mount, SMA male, 3 m cable)
- Micro-USB cable (0.8 m)
- 1x hex key
- QSG (Quick Start Guide)
- Packaging box

For more information on all available packaging options – please contact us directly.

### **CLASSIFICATION CODES**

**HS Code:** 851762 **HTS:** 8517.62.00

<sup>\*</sup>Standard package contents may differ based on standard order codes.



### **AVAILABLE VERSIONS**

TRB142 <b>0</b> ***** Europe <sup>1</sup> , The Middle East <sup>1</sup> , Africa, Korea, Thailand, India, Malaysia	<b>4G (LTE-FDD)</b> : B1, B3, B7, B8, B20, B28A <b>3G</b> : B1, B8 <b>2G</b> : B3, B8	TRB142003000 / Standard package with EU PSU TRB142006000 / Standard package with UK PSU TRB14200A600 / Mass packing code
TRB142 <b>1</b> ***** South America, Australia, New Zealand, Taiwan	<b>4G (LTE-FDD)</b> : B1, B2 <sup>2</sup> , B3, B4, B5, B7, B8, B28 <b>4G (LTE-TDD)</b> : B40 <b>3G</b> : B1, B2, B5, B8 <b>2G</b> : B2, B3, B5, B8	TRB142108000 / Standard package with AU PSU TRB142107000 / Standard package with US PSU TRB142103000 / Standard package with EU PSU TRB14210A200 / Standard package with Universal PSU TRB14210A600 / Mass packing code
TRB142 <b>4</b> ***** Japan	<b>4G (LTE-FDD)</b> : B1, B3, B8, B18, B19, B26	TRB14240A700 / Standard package with JP PSU TRB14240A600 / Mass packing code

The price and lead-times for region (operator) specific versions may vary. For more information please contact us.

- 1 Regional availability excluding Russia, Belarus & Iran
- 2 LTE-FDD B2 does not support Rx-diversity

# **TRB142 SPATIAL MEASUREMENTS**

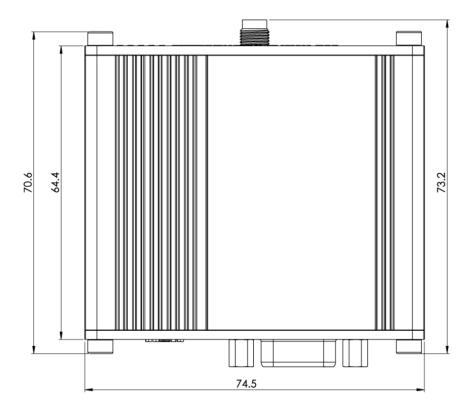
#### PHYSICAL SPECIFICATION

Device housing*:	74.5 x 25 x 64.4 mm
Box:	173 x 71 x 148 mm
	*Housing measurements are presented without antenna connectors and screws; for measurements of other device elements look to the sections below.




## **TOP VIEW**

The figure below depicts the measurements of device and its components as seen from the top:



## **RIGHT VIEW**

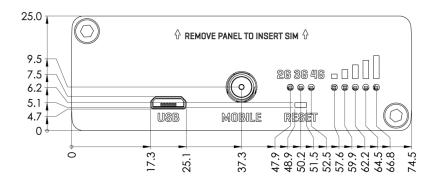
The figure below depicts the measurements of device and its components as seen from the right:





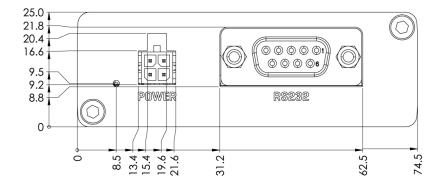
### **REAR VIEW**

The figure below depicts the measurements of device and its components as seen from the back panel side:



#### **FRONT VIEW**

The figure below depicts the measurements of device and its components as seen from the front panel side:





## MOUNTING SPACE REQUIREMENTS

The figure below depicts an approximation of the device's dimensions when cables and antennas are attached:

