

TRB246

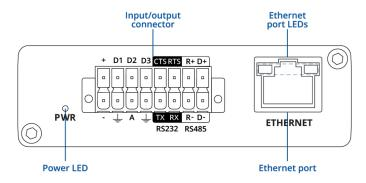
v1.2



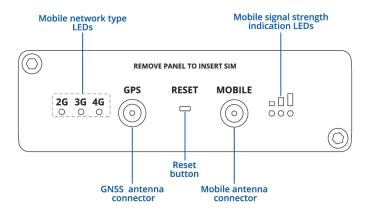


HARDWARE

FRONT VIEW



BACK VIEW



INPUT/OUTPUT 16-PIN CONNECTOR PINOUT

D1, D2, D3 - Configurable digital Input/Output pins. Open collector output, max output 30 V, 300 mA or Digital input where 0-6 V detected as logic low and 8-30 V – logic high.

+ - 9-30 VDC positive power pin

CTS - RS232 clear data to send pin (output).

RTS - RS232 request data to send pin (input).

R+ - RS485 receiver positive signal pin.

D+ - RS485 driver positive signal pin.

- - Negative/ground power pin.

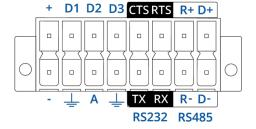
A - Analog input pin. Analog voltage range 0-30 V.

TX - RS232 transmitted data (input).

RX - RS232 received data (output).

R- - RS485 receiver negative signal.

D- - RS485 driver negative signal.





FEATURES

Mobile

Mobile module	4G LTE up to 150 DL/50 UL Mbps; 3G up to 42 DL/5.76 UL Mbps; 2G up to 296 DL/236.8 UL Kbps	
3GPP Release	Release 11	
SIM switch	2 SIM cards, auto-switch cases: weak signal, data limit, SMS limit, on roaming, no network, network denied, data connection fail	
Status	IMSI, ICCID, operator, operator state, data connection state, network type, bandwidth, connected band, signal strength (RSSI), SINR, RSRP, RSRQ, EC/IO, RSCP, data sent/received, LAC, TAC, cell ID, ARFCN, UARFCN, EARFCN, MCC, and MNC	
SMS	SMS status, SMS configuration, send/read SMS via HTTP POST/GET, EMAIL to SMS, SMS to EMAIL, SMS to HTTP, SMS to SMS, scheduled SMS, SMS autoreply, SMPP	
USSD	Supports sending and reading Unstructured Supplementary Service Data messages	
Block/Allow list	Operator block/allow list (by country or separate operators)	
Multiple PDN	Possibility to use different PDNs for multiple network access and services	
Band management	Band lock, Used band status display	
SIM idle protection service	Provides the possibility to configure the router to periodically switch to the unused SIM card and establish a data connection in order to prevent the SIM card from being blocked	
SIM PIN code management	SIM PIN code management enables setting, changing, or disabling the SIM card's PIN	
APN	Auto APN	
Bridge	Direct connection (bridge) between mobile ISP and device on LAN	
Passthrough	Gateway assigns its mobile WAN IP address to another device on LAN	
Ethernet		
Ethernet	1 x ETH port, 10/100 Mbps, compliance with IEEE 802.3, IEEE 802.3u, 802.3az standards, supports auto MDI/MDIX crossover	



Network

Routing	Static routing, Dynamic routing (BGP, OSPF v2, RIP v1/v2, EIGRP, NHRP), Policy based routing	
	rodding	
Network protocols	TCP, UDP, IPv4, IPv6, ICMP, NTP, DNS, HTTP, HTTPS, FTP, SMTP, SSL v3, TLS, ARE VRRP, PPP, PPPoE, UPNP, SSH, DHCP, Telnet, SMPP, SNMP, MQTT, Wake On Lan (WOL), VXLAN	
VoIP passthrough support	H.323 and SIP-alg protocol NAT helpers, allowing proper routing of VoIP packets	
Connection monitoring	Ping Reboot, Wget Reboot, Periodic Reboot, LCP and ICMP for link inspection	
Firewall	Port forward, traffic rules, custom rules, TTL target customisation	
Firewall status page	View all your Firewall statistics, rules, and rule counters	
Ports management	View device ports, enable and disable each of them, turn auto-configuration on or off, change their transmission speed, and so on	
Network topology	Visual representation of your network, showing which devices are connected to which other devices	
Hotspot	Captive portal (hotspot), internal/external Radius server, Radius MAC authentication, SMS authorisation, SSO authentication, internal/external landing page, walled garden, user scripts, URL parameters, user groups, individual user or group limitations, user management, 9 default customisable themes and optionality to upload and download customised hotspot themes	
DHCP	Static and dynamic IP allocation, DHCP relay, DHCP server configuration, status, static leases: MAC with wildcards	
QoS / Smart Queue Management (SQM)	Traffic priority queuing by source/destination, service, protocol or port, WMM, 802.11e	
DDNS	Supported >25 service providers, others can be configured manually	
DNS over HTTPS	DNS over HTTPS proxy enables secure DNS resolution by routing DNS queries over HTTPS	
Network backup	Mobile, VRRP, Wired options, each of which can be used as an automatic Failover	
SSHFS	Possibility to mount remote file system via SSH protocol	
Traffic Management	Real-time monitoring, wireless signal charts, traffic usage history	



Security

Authentication	Pre-shared key, digital certificates, X.509 certificates, TACACS+, Internal & External RADIUS users authentication, IP & login attempts block, time-based login blocking, built-in random password generator	
Firewall	Preconfigured firewall rules can be enabled via WebUI, unlimited firewall configuration via CLI, DMZ, NAT, NAT-T, NAT64	
Attack prevention	DDOS prevention (SYN flood protection, SSH attack prevention, HTTP/HTTPS attack prevention), port scan prevention (SYN-FIN, SYN-RST, X-mas, NULL flags, FIN scan attacks)	
VLAN	Tag-based VLAN separation	
Mobile quota control	Mobile data limit, customizable period, start time, warning limit, phone number	
WEB filter	Blacklist for blocking out unwanted websites, Whitelist for specifying allowed sites only	
Access control	Flexible access control of SSH, Web interface, CLI and Telnet	
SSL certificate generation	Let's Encrypt and SCEP certificate generation methods	



VPN

OpenVPN	Multiple clients and a server can run simultaneously, 27 encryption methods	
OpenVPN Encryption	DES-CBC 64, RC2-CBC 128, DES-EDE-CBC 128, DES-EDE3-CBC 192, DESX-CBC 192 BF-CBC 128, RC2-40-CBC 40, CAST5-CBC 128, RC2-64-CBC 64, AES-128-CBC 128, AES-128-CFB 128, AES-128-CFB 128, AES-128-CFB 128, AES-128-CFB 128, AES-128-OFB 128, AES-128-GCM 128, AES-192-CFB 192, AES-192-CFB 192, AES-192-CFB 192, AES-192-CFB 192, AES-192-CFB 192, AES-256-GCM 256, AES-256-CFB 256, AES-256-CBC 256	
IPsec	XFRM, IKEv1, IKEv2, with 14 encryption methods for IPsec (3DES, DES, AES128, AES192, AES256, AES128GCM8, AES192GCM8, AES256GCM8, AES128GCM12, AES192GCM12, AES256GCM12, AES128GCM16, AES192GCM16, AES256GCM16)	
GRE	GRE tunnel, GRE tunnel over IPsec support	
PPTP, L2TP	Client/Server instances can run simultaneously, L2TPv3, L2TP over IPsec support	
Stunnel	Proxy designed to add TLS encryption functionality to existing clients and servers without any changes in the program's code	
DMVPN	Method of building scalable IPsec VPNs, Phase 2 and Phase 3 and Dual Hub support	
SSTP	SSTP client instance support	
ZeroTier	ZeroTier VPN client support	
WireGuard	WireGuard VPN client and server support	
Tinc	Tinc offers encryption, authentication and compression in it's tunnels. Client and server support.	
BACNET		
Supported modes	Router	
Supported connection types	RS485, TCP	
Configuration options	Support for multiple BACnet/IP interfaces, Network number assignment, Preconfigured BDT entries for BBMD (BACnet Broadcast Management Device)	
OPC UA		
Supported modes	Client, Server	
Supported connection types	TCP	



MODBUS

Supported modes	Server, Client	
Supported connection types	RTU (RS232, RS485), TCP	
Custom registers	MODBUS TCP custom register block requests, which read/write to a file inside the router, and can be used to extend MODBUS TCP Client functionality	
Supported data formats	8-bit: INT, UINT; 16-bit: INT, UINT (MSB or LSB first); 32-bit: float, INT, UINT (ABCD (big-endian), DCBA (little-endian), CDAB, BADC), HEX, ASCII	
DATA TO SERVER		
Protocol	HTTP(S), MQTT, Azure MQTT, Kinesis	
Data to server	Extract parameters from multiple sources and different protocols, and send them all to a single server; Custom LUA scripting, allowing scripts to utilize the router's Data to server feature	
MQTT Gateway		
Modbus MQTT Gateway	Allows sending commands and receiving data from MODBUS Server through MQTT broker	
DNP3		
Supported modes	Station, Outstation	
Supported connection types	RS232, RS485, TCP	
DLMS/COSEM		
DLMS Support	DLMS - standard protocol for utility meter data exchange. Support trough serial and TCP	
Supported modes	Client	
Supported connection types	RS232, RS485, TCP	
API		
Teltonika Networks Web API (beta) support	Expand your device's possibilities by using a set of configurable API endpoints to retrieve or change data. For more information, please refer to this documentation: https://developers.teltonika-networks.com	



Monitoring & Management

3		
WEB UI	HTTP/HTTPS, status, configuration, FW update, CLI, troubleshoot, multiple event log servers, firmware update availability notifications, event log, system log, kernel log, Internet status	
FOTA	Firmware update from server, automatic notification	
SSH	SSH (v1, v2)	
SMS	SMS status, SMS configuration, send/read SMS via HTTP POST/GET	
Call	Reboot, Status, Mobile data on/off, Output on/off, answer/hang-up with a timer	
TR-069	OpenACS, EasyCwmp, ACSLite, tGem, LibreACS, GenieACS, FreeACS, LibCWMP, Friendly tech, AVSystem	
MQTT	MQTT Broker, MQTT publisher	
SNMP	SNMP (v1, v2, v3), SNMP Trap, Brute force protection	
JSON-RPC	Management API over HTTP/HTTPS	
RMS	Teltonika Remote Management System (RMS)	
IoT Platforms		
ThingWorx	Allows monitoring of: WAN Type, WAN IP, Mobile Operator Name, Mobile Signal Strength, Mobile Network Type	
Cumulocity - Cloud of Things	Allows monitoring of: Device Model, Revision and Serial Number, WAN Type and IP, Mobile Cell ID, ICCID, IMEI, Connection Type, Operator, Signal Strength. Has reboot and firmware upgrade actions	
Azure IoT Hub	Can be configured with Data to Server to send all the available parameters to the cloud. Has Direct method support which allows to execute RutOS API calls on the IoT Hub. Also has Plug and Play integration with Device Provisioning Service that allows zero-touch device provisioning to IoT Hubs	
AWS IoT Core	Utility to interact with the AWS cloud platform. Jobs Support: Call the device's API using AWS Jobs functionality	
System Characteristics		
СРИ	Mediatek, 580 MHz, MIPS 24KEc	
RAM	128 MB	
FLASH storage	16 MB	



Firmware / Co	onfigura	tion
---------------	----------	------

WEB UI	Update FW from file, check FW on server, configuration profiles, configuration backup	
FOTA	Update FW	
RMS	Update FW/configuration for multiple devices at once	
Keep settings	Update FW without losing current configuration	
Factory settings reset	A full factory reset restores all system settings, including the IP address, PIN, and use data to the default manufacturer's configuration	
FIRMWARE CUSTOMISATION		
Operating system	RutOS (OpenWrt based Linux OS)	
Supported languages	Busybox shell, Lua, C, C++	
Development tools	SDK package with build environment provided	
GPL customization	You can create your own custom, branded firmware and web page application by changing colours, logos, and other elements in our firmware to fit your or your clients' needs	
Package Manager	The Package Manager is a service used to install additional software on the device	
Location Tracking		
GNSS	GPS, GLONASS, BeiDou, Galileo and QZSS	
Coordinates	GNSS coordinates via WebUI, SMS, TAVL, RMS	
NMEA	NMEA 0183	
NTRIP	NTRIP protocol (Networked Transport of RTCM via Internet Protocol)	
Server software	Supported server software TAVL, RMS	
Geofencing	Configurable multiple geofence zones	
Tracking sensitivity	-157 dBm	
Position Accuracy	2.5m CEP	
Serial		
RS232	Terminal block connector: TX, RX, RTS, CTS	
RS485	Terminal block connector: D+, D-, R+, R- (2 or 4 wire interface)	
Serial functions	Console, Serial over IP, Modem, MODBUS gateway, NTRIP Client	



	Input /	Outp	ut
--	---------	------	----

Input	3x Configurable Digital Inputs, 0 - 6 V detected as logic low, 8 - 30 V detected as logic high, 1x Analog input (0 - 30 V)	
Output	3x Configurable Digital Outputs, Open collector output, max output 30 V, 300 mA	
Events	Email, RMS, SMS	
I/O juggler	Allows to set certain I/O conditions to initiate event	
Power		
Connector	2-pin in 16-pin industrial terminal block	
Input voltage range	9 – 30 VDC, reverse polarity protection, surge protection +/-1 kV 50 μs max	
Power consumption	Idle: < 1.5 W, Max: < 3.5 W	
Physical Interfaces		
Ethernet	1 x RJ45 port, 10/100 Mbps	
I/O's	3 x Configurable digital I/O in 16-pin terminal block	
Status LEDs	3 x connection status LEDs, 3 x connection strength LEDs, 1 x power LED, 1 x Eth port status LED	
SIM	2 x SIM slots (Mini SIM – 2FF), 1.8 V/3 V, double stacked SIM tray	
Power	1 x 16-pin terminal block	
Antennas	1 x SMA connector for LTE, 1 x SMA connector for GNSS	
RS232	4-pin in 16-pin terminal block (TX, RX, RTS, CTS)	
RS485	4-pin in 16-pin terminal block (D+, D-, R+, R-)	
Reset	Reboot/User default reset/Factory reset button	
Physical Specification		
Casing material	Aluminium housing	
Dimensions (W x H x D)	83 x 25 x 74.2 mm	
Weight	165 g	
Mounting options	DIN rail, wall mount, flat surface (all require additional kit)	
Operating Environment		
Operating temperature	-40 °C to 75 °C	
Operating humidity	10% to 90% non-condensing	
Ingress Protection Rating	IP30	



Regulatory & Type Approvals

Regulatory	CE, UKCA, EAC, RCM, FCC, IC, CB, WEEE
EMC Emissions & Immunity	
Standards	EN 55032:2015+A11:2020+A1:2020
	EN 55035:2017+A11:2020
	EN 61000-3-3:2013+A1:2019+A2:2021
	EN IEC 61000-3-2:2019+A1:2021
	EN 301 489-1 V2.2.3
	EN 301 489-19 V2.2.1
	EN 301 489-52 V1.2.1
ESD	EN 61000-4-2:2009
Radiated Immunity	EN IEC 61000-4-3:2020
EFT	EN 61000-4-4:2012
Surge Immunity (AC Mains Power Port)	EN 61000-4-5:2014 +A1:2017
cs	EN 61000-4-6:2014
DIP	EN 61000-4-11:2020
RF	
Standards	EN 301 511 V12.5.1
	EN 301 908-1 V15.2.1
	EN 301 908-2 V13.1.1
	EN 301 908-13 V13.2.1
	EN 303 413 V1.2.1
Safety	
Standards	CE: EN IEC 62368-1:2020 + A11:2020, EN IEC 62311:2020 CB: IEC 62368-1:2018



ORDERING

STANDARD PACKAGE*









- Gateway TRB246
- 16-pin terminal block
- 1x hex key
- QSG (Quick start guide)
- Packaging box

For more information on all available packaging options - please contact us directly.

CLASSIFICATION CODES

HS Code: 851762 **HTS:** 8517.62.00

^{*}Standard package contents may differ based on standard order codes.



AVAILABLE VERSIONS

TRB246 0 ***** EMEA ²	4G (LTE-FDD): B1, B3, B7, B8, B20, B28A 4G (LTE-TDD): B38, B40, B41 3G: B1, B8 2G: B3, B8	TRB246000600 / Standard package
TRB246 1 ***** South America, Australia, New Zealand, Taiwan	4G (LTE-FDD): B1, B2 ¹ , B3, B4, B5, B7, B8, B28 4G (LTE-TDD): B40 3G: B1, B2, B4, B5, B8 2G: B2, B3, B5, B8	TRB246100300 / Standard package with AU PSU TRB246100500 / Standard package with US PSU without connector
TRB246 2 ***** North America	4G (LTE-FDD): B2, B4, B5, B12, B13, B14, B66, B71 3G: B2, B4, B5	TRB246200500 / Standard package with US PSU
TRB246 000A03 Thailand	4G (LTE-FDD): B1, B3, B7, B8, B20 4G (LTE-TDD): B38, B40 3G: B1, B8 2G: B3, B8	TRB246000A03 / Standard package

The price and lead-times for region (operator) specific versions may vary. For more information please contact us.

- 1 LTE-FDD B2 does not support Rx-diversity
- 2 Regional availability excluding Russia, Belarus & Iran

TRB246 SPATIAL MEASUREMENTS

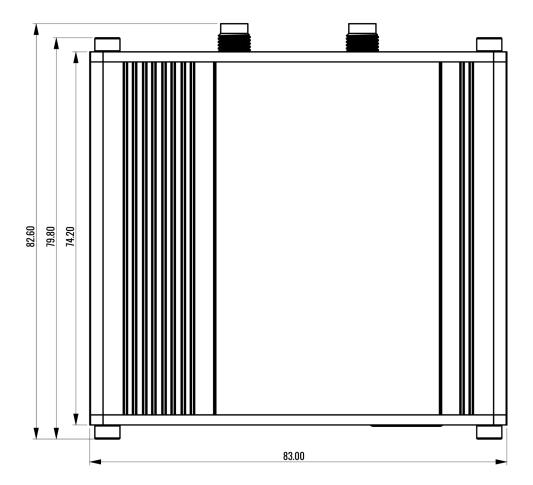
PHYSICAL SPECIFICATION

Device housing (W x H x D)*:	83 x 25 x 74.2 mm
Box (W x H x D):	111 x 31 x 89 mm
	*Housing measurements are presented without antenna connectors and screws; for



TOP VIEW


The figure below depicts the measurements of device and its components as seen from the top:





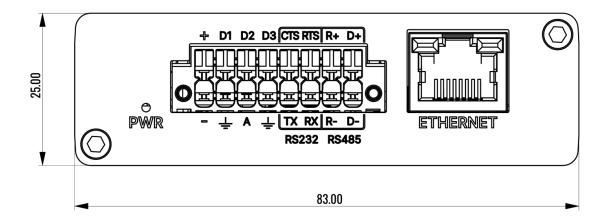
RIGHT VIEW

The figure below depicts the measurements of device and its components as seen from the right side:



FRONT VIEW

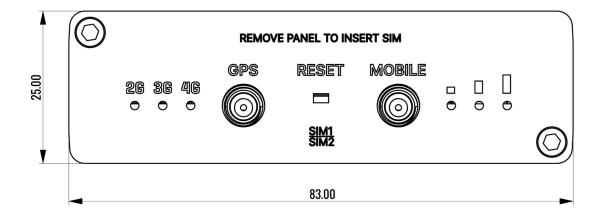
The figure below depicts the measurements of device and its components as seen from the front panel side:





REAR VIEW

The figure below depicts the measurements of device and its components as seen from the back panel side:





MOUNTING SPACE REQUIREMENTS

The figure below depicts an approximation of the device's dimensions when cables and antennas are attached:

