

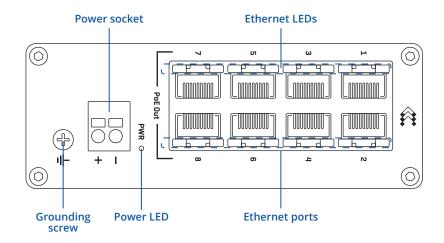
# TSW040



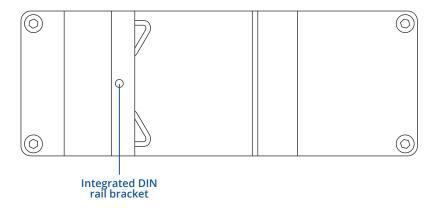


## **HARDWARE**

#### **FRONT VIEW**



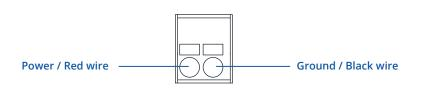
#### **BACK VIEW**



#### **RJ45 LED MEANING**



### **POWER SOCKET PINOUT**





# **FEATURES**

E7	ГНІ	FRI	NIE	т
		EKI	N.L	

Ethernet	8 x ETH ports, 10/100 Mbps, supports auto MDI/MDIX crossover
IEEE 802.3 series standards	802.3i, 802.3u, 802.3ab, 802.3x, 802.3az

#### **POE OUT**

PoE ports	Port 1 - 8
PoE standards	802.3af and 802.3at compliant PSE ports, over spare pairs - Mode B
PoE Max Power per Port (at PSE)	30 W
Total PoE Power Budget (at PSE)	240 W

#### PERFORMANCE SPECIFICATIONS

Bandwidth (Non-blocking)	20 Gbps
Packer buffer	128 KB
MAC address table size	2K entries
Jumbo frame support	9216 bytes

#### **POWER**

Connector	7 - 57 VDC overvoltage protection: 60Vmay reverse polarity protection: 80Vmay surge protection: min 64 4V/may 71 2V	
Input voltage range		
PoE-out input voltage range	44 - 57 VDC	
Power consumption	Idle: 1 W / Max: 2 W / PoE Max: 246 W	

#### PHYSICAL INTERFACES

Ethernet	8 x RJ45 ports, 10/100 Mbps
Status LEDs	1 x Power LED, 16 x ETH status LEDs
Power	1 x 2-pin industrial DC power socket
Other	1 x Grounding screw

## PHYSICAL SPECIFICATION

Casing material	Anodized aluminum housing and panels
Dimensions (W x H x D)	113.1 x 41.2 x 74.6 mm
Mounting options	Integrated DIN rail bracket, wall mount, flat surface (additional kit needed)
Weight	280 g

#### **OPERATING ENVIRONMENT**

Operating temperature	-40 °C to 75 °C
Operating humidity	10% to 90% non-condensing
Ingress Protection Rating	IP30



# **STANDARD PACKAGE\***

- TSW040
- QSG (Quick Start Guide)
- Packaging box



<sup>\*</sup> Standard package contents may differ based on standard order codes.

# **CLASSIFICATION CODES**

HS Code: 851762 HTS: 8517.62.00

For more information on all available packaging options – please contact us directly.

## **AVAILABLE VERSIONS**

HARDWARE VERSION SUPPORTED FREQUENCIES STANDARD ORDER CODE / PACKAGE CONTAINS

TSW040 \*\*\*\*\*\* N/A



# **TSW040 SPATIAL MEASUREMENTS**

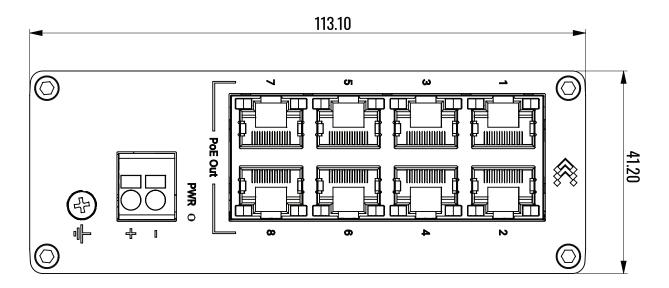
#### MAIN MEASUREMENTS

W x H x D dimensions for TSW040:

Device housing\*: 113.1 x 41.2 x 74.6 mm Box: 118.5 x 45.7 x 79.5 mm

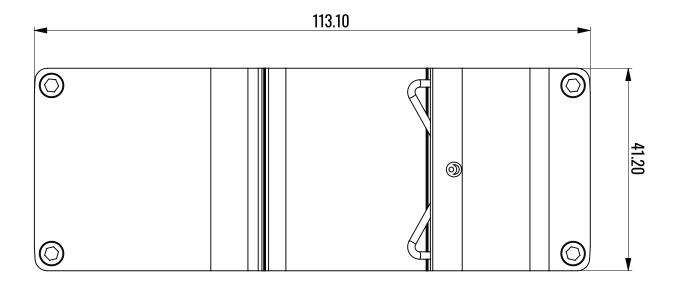
#### **FRONT VIEW**

The figure below depicts the measurements of TSW040 and its components as seen from front view:



#### **REAR VIEW**

The figure below depicts the measurements of TSW040 and its components as seen from the rear view:  $\frac{1}{2}$ 

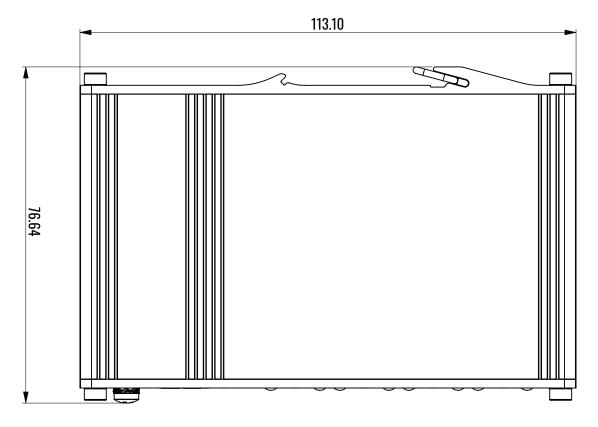


<sup>\*</sup>Housing measurements are presented without screws; for measurements of other device elements look to the sections below.



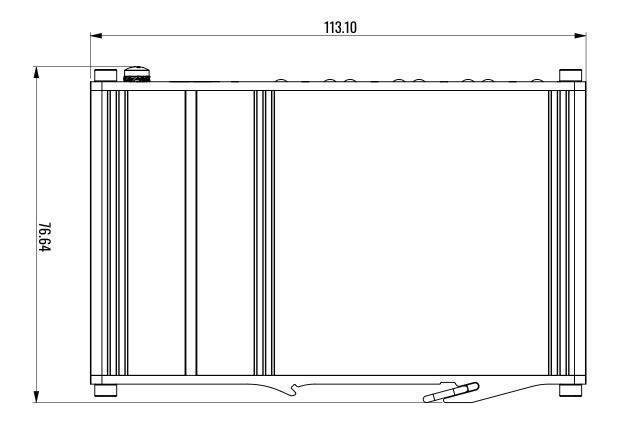
#### **LEFT VIEW**

The figure below depicts the measurements of TSW040 and its components as seen from the left panel side:  $\frac{1}{2} \left( \frac{1}{2} \right) = \frac{1}{2} \left( \frac{1}{2} \right) \left($ 



#### **RIGHT VIEW**

The figure below depicts the measurements of TSW040 and its components as seen from the right panel side:  $\frac{1}{2} \left( \frac{1}{2} \right) = \frac{1}{2} \left( \frac{1}{2} \right) \left($ 





## MOUNTING SPACE REQUIREMENTS

The figure below depicts an approximation of the device's dimensions when cables are attached:

