

RUTM52

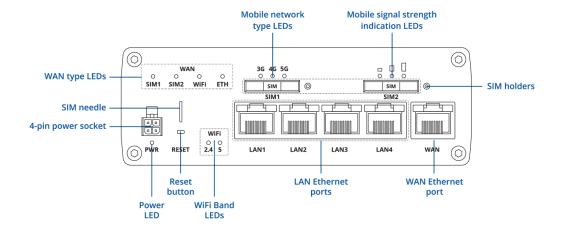
v1.4



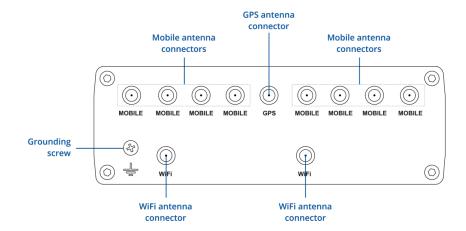


HARDWARE

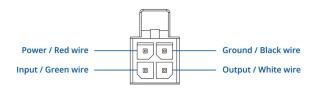
FRONT VIEW



BACK VIEW



POWER SOCKET PINOUT





FEATURES

Mobile

2 x 5G Sub-6 GHz SA/NSA 2.1/3.3Gbps DL (4x4 MIMO) 900/600Mbps UL (2x2 MIMO); 4G (LTE): DL Cat 20 2.0Gbps (4x4 MIMO)/UL Cat 20 200Mbps; 3G: 42 Mbps DL, 5.76Mbps UL
Release 16
Consumer type eSIM, profile download and removal operations, up to 7 eSIM profiles; does not include data plans
2 SIM cards, auto-switch cases: weak signal, data limit, SMS limit, roaming, no network, network denied, data connection fail, SIM idle protection
IMSI, ICCID, operator, operator state, data connection state, network type, CA indicator, bandwidth, connected band, signal strength (RSSI), SINR, RSRP, RSRQ, EC/IO, RSCP, data sent/received, LAC, TAC, cell ID, ARFCN, UARFCN, EARFCN, MCC, and MNC
SMS status, SMS configuration, send/read SMS via HTTP POST/GET, EMAIL to SMS, SMS to EMAIL, SMS to HTTP, SMS to SMS, scheduled SMS, SMS autoreply, SMPP
Supports sending and reading Unstructured Supplementary Service Data messages
Operator black/white list (by country or separate operators)
Possibility to use different PDNs for multiple network access and services
Band lock, Used band status display
SIM PIN code management enables setting, changing, or disabling the SIM card's PIN
Auto APN
Direct connection (bridge) between mobile ISP and device on LAN
Router assigns its mobile WAN IP address to another device on LAN
Framed routing: support an IP network behind 5G UE



Wireless

Wireless mode 802.11b/g/n/ac Wave 2 (Wi-Fi 5) with data to Band, MU-MIMO) WiFi security WPA2-Enterprise - PEAP, WPA2-PSK, WPA OWE; AES-CCMP, TKIP, Auto-cipher modes PKCS#12 certificates, disable auto-reconne Frames (PMF) SSID/ESSID ESSID stealth mode Wi-Fi users Up to 150 simultaneous connections Wireless Connectivity Features Wireless mesh (802.11s), fast roaming (802. (802.11v), radio resource measurement (802. Mireless MAC filter Allowlist, blocklist Wireless QR code generator Once scanned, a user will automatically enterlogin information TravelMate Forward Wi-Fi hotspot landing page to a sufficiency.		
OWE; AES-CCMP, TKIP, Auto-cipher modes PKCS#12 certificates, disable auto-reconne Frames (PMF) SSID/ESSID ESSID stealth mode Up to 150 simultaneous connections Wireless Connectivity Features Wireless mesh (802.11s), fast roaming (802. (802.11v), radio resource measurement (802. Wireless MAC filter Allowlist, blocklist Wireless QR code generator Once scanned, a user will automatically enterlogin information TravelMate Forward Wi-Fi hotspot landing page to a sulfathernet	ansmission rates up to 867 Mbps (Dual	
Wireless Connectivity Features Wireless MAC filter Wireless QR code generator TravelMate Up to 150 simultaneous connections Wireless mesh (802.11s), fast roaming (802.802.11v), radio resource measurement (802.802.11v), radio resource mea	s, client separation, EAP-TLS with	
Wireless Connectivity Features Wireless mesh (802.11s), fast roaming (802.11v), radio resource measurement (802) Wireless MAC filter Allowlist, blocklist Once scanned, a user will automatically enterpolicy information TravelMate Forward Wi-Fi hotspot landing page to a sulfathernet		
Wireless MAC filter Allowlist, blocklist Once scanned, a user will automatically enterpolation TravelMate Forward Wi-Fi hotspot landing page to a sulfathernet		
Wireless QR code generator Once scanned, a user will automatically enter login information TravelMate Forward Wi-Fi hotspot landing page to a sulfethernet	., .	
TravelMate Forward Wi-Fi hotspot landing page to a sul Ethernet		
Ethernet	er your network without needing to input	
	osequent connected device	
WAN 1 x WAN port 10/100/1000 Mbps, compliance		
standards, supports auto MDI/MDIX crossov	· · · · · · · · · · · · · · · · · · ·	
	4 x LAN ports, 10/100/1000 Mbps, compliance with IEEE 802.3, IEEE 802.3u, 802.3az standards, supports auto MDI/MDIX crossover	



Network

Routing	Static routing, Dynamic routing (BGP, OSPF v2, RIP v1/v2, EIGRP, NHRP), Policy based routing
Network protocols	TCP, UDP, IPv4, IPv6, ICMP, NTP, DNS, HTTP, HTTPS, FTP, SMTP, SSL v3, TLS, ARP, VRRP, PPP, PPPoE, UPNP, SSH, DHCP, Telnet, SMPP, SNMP, MQTT, Wake On Lan (WOL), VXLAN
VoIP passthrough support	H.323 and SIP-alg protocol NAT helpers, allowing proper routing of VoIP packets
Connection monitoring	Ping Reboot, Wget Reboot, Periodic Reboot, LCP and ICMP for link inspection
Firewall	Port forward, traffic rules, custom rules, TTL target customisation
Firewall status page	View all your Firewall statistics, rules, and rule counters
Ports management	View device ports, enable and disable each of them, turn auto-configuration on or off, change their transmission speed, and so on
Network topology	Visual representation of your network, showing which devices are connected to which other devices
Hotspot	Captive portal (hotspot), internal/external Radius server, Radius MAC authentication, SMS authorisation, SSO authentication, internal/external landing page, walled garden, user scripts, URL parameters, user groups, individual user or group limitations, user management, 9 default customisable themes and optionality to upload and download customised hotspot themes
DHCP	Static and dynamic IP allocation, DHCP relay, DHCP server configuration, status, static leases: MAC with wildcards
QoS / Smart Queue Management (SQM)	Traffic priority queuing by source/destination, service, protocol or port, WMM, 802.11e
DDNS	Supported >25 service providers, others can be configured manually
DNS over HTTPS	DNS over HTTPS proxy enables secure DNS resolution by routing DNS queries over HTTPS
Network backup	Wi-Fi WAN, Mobile, VRRP, Wired options, each of which can be used as an automatic Failover
Load balancing	Balance Internet traffic over multiple WAN connections
SSHFS	Possibility to mount remote file system via SSH protocol
VRF support	Initial virtual routing and forwarding (VRF) support
Traffic Management	Real-time monitoring, wireless signal charts, traffic usage history



Security

802.1x	Port-based network access control client
Authentication	Pre-shared key, digital certificates, X.509 certificates, TACACS+, Internal & External RADIUS users authentication, IP & login attempts block, time-based login blocking, built-in random password generator
Firewall	Preconfigured firewall rules can be enabled via WebUI, unlimited firewall configuration via CLI, DMZ, NAT, NAT-T, NAT64
Attack prevention	DDOS prevention (SYN flood protection, SSH attack prevention, HTTP/HTTPS attack prevention), port scan prevention (SYN-FIN, SYN-RST, X-mas, NULL flags, FIN scan attacks)
VLAN	Port and tag-based VLAN separation
Mobile quota control	Mobile data limit, customizable period, start time, warning limit, phone number
WEB filter	Blacklist for blocking out unwanted websites, Whitelist for specifying allowed sites only
Access control	Flexible access control of SSH, Web interface, CLI and Telnet
ТРМ	Identification and authentication module, TPM 2.0 standard
SSL certificate generation	Let's Encrypt and SCEP certificate generation methods



VPN

OpenVPN	Multiple clients and a server can run simultaneously, 27 encryption methods	
OpenVPN Encryption	DES-CBC 64, RC2-CBC 128, DES-EDE-CBC 128, DES-EDE3-CBC 192, DESX-CBC 192 BF-CBC 128, RC2-40-CBC 40, CAST5-CBC 128, RC2-64-CBC 64, AES-128-CBC 128, AES-128-CFB 128, AES-128-CFB1 128, AES-128-CFB8 128, AES-128-OFB 128, AES-128-GCM 128, AES-192-CFB 192, AES-192-CFB1 192, AES-192-CFB 192, AES-192-CFB 192, AES-192-CBC 192, AES-192-GCM 192, AES-256-GCM 256, AES-256-CFB 256, AES-256-CBC 256	
IPsec	XFRM, IKEv1, IKEv2, with 14 encryption methods for IPsec (3DES, DES, AES128, AES192, AES256, AES128GCM8, AES192GCM8, AES256GCM8, AES128GCM12, AES192GCM12, AES256GCM12, AES128GCM16, AES192GCM16, AES256GCM16)	
GRE	GRE tunnel, GRE tunnel over IPsec support	
PPTP, L2TP	Client/Server instances can run simultaneously, L2TPv3, L2TP over IPsec support	
Stunnel	Proxy designed to add TLS encryption functionality to existing clients and servers without any changes in the program's code	
DMVPN	Method of building scalable IPsec VPNs, Phase 2 and Phase 3 and Dual Hub support	
SSTP	SSTP client instance support	
ZeroTier	ZeroTier VPN client support	
WireGuard	WireGuard VPN client and server support	
Tinc	Tinc offers encryption, authentication and compression in it's tunnels. Client and server support.	
Tailscale	Tailscale offers speed, stability, and simplicity over traditional VPNs. Encrypted point-to-point connections using the open source WireGuard protocol	
OPC UA		
Supported modes	Client, Server	
Supported connection types	TCP	
MODBUS		
Supported modes	Server, Client	
Supported connection types	TCP	
Custom registers	MODBUS TCP custom register block requests, which read/write to a file inside the router, and can be used to extend MODBUS TCP Client functionality	
Supported data formats	8-bit: INT, UINT; 16-bit: INT, UINT (MSB or LSB first); 32-bit: float, INT, UINT (ABCD (big-endian), DCBA (little-endian), CDAB, BADC), HEX, ASCII	



DATA TO SERVER

Protocol	HTTP(S), MQTT, Azure MQTT
Data to server	Extract parameters from multiple sources and different protocols, and send them all to a single server; Custom LUA scripting, allowing scripts to utilize the router's Data to server feature
MQTT Gateway	
Modbus MQTT Gateway	Allows sending commands and receiving data from MODBUS Server through MQTT broker
DNP3	
Supported modes	DNP3 Station, DNP3 Outstation
Supported connection	TCP
DLMS	
DLMS Support	DLMS - standard protocol for utility meter data exchange
Supported modes	Client
Supported connection types	TCP
COSEM	Allows to scan meter COSEM objects for automatic detection and configuration
API	
Teltonika Networks Web API (beta) support	Expand your device's possibilities by using a set of configurable API endpoints to retrieve or change data. For more information, please refer to this documentation: https://developers.teltonika-networks.com



Monitoring & Management

WEB UI	HTTP/HTTPS, status, configuration, FW update, CLI, troubleshoot, multiple event log servers, firmware update availability notifications, event log, system log, kernel log, Internet status
FOTA	Firmware update from server, automatic notification
SSH	SSH (v1, v2)
SMS	SMS status, SMS configuration, send/read SMS via HTTP POST/GET
Call	Reboot, Status, Mobile data on/off, Output on/off, answer/hang-up with a timer, Wi-Fon/off
Email	Receive email message status alerts of various services
TR-069	OpenACS, EasyCwmp, ACSLite, tGem, LibreACS, GenieACS, FreeACS, LibCWMP, Friendly tech, AVSystem
MQTT	MQTT Broker, MQTT publisher
SNMP	SNMP (v1, v2, v3), SNMP Trap, Brute force protection
JSON-RPC	Management API over HTTP/HTTPS
RMS	Teltonika Remote Management System (RMS)
IoT Platforms	
ThingWorx	Allows monitoring of: WAN Type, WAN IP, Mobile Operator Name, Mobile Signal Strength, Mobile Network Type
Cumulocity - Cloud of Things	Allows monitoring of: Device Model, Revision and Serial Number, WAN Type and IP, Mobile Cell ID, ICCID, IMEI, Connection Type, Operator, Signal Strength. Has reboot and firmware upgrade actions
Azure IoT Hub	Can be configured with Data to Server to send all the available parameters to the cloud. Has Direct method support which allows to execute RutOS API calls on the IoT Hub. Also has Plug and Play integration with Device Provisioning Service that allows zero-touch device provisioning to IoT Hubs
AWS IoT Core	Utility to interact with the AWS cloud platform. Jobs Support: Call the device's API using AWS Jobs functionality
System Characteristics	
СРИ	MediaTek, Dual-Core, 880 MHz, MIPS1004Kc
RAM	256 MB, DDR3
FLASH storage	16 MB serial NOR flash, 256 MB serial NAND flash



Firmware /	Config	guration
rii iiiwai e /	Coming	jui auvii

. ,		
WEB UI	Update FW from file, check FW on server, configuration profiles, configuration backup	
FOTA	Update FW	
RMS	Update FW/configuration for multiple devices at once	
Keep settings	Update FW without losing current configuration	
Factory settings reset	A full factory reset restores all system settings, including the IP address, PIN, and user data to the default manufacturer's configuration	
FIRMWARE CUSTOMISATION		
Operating system	RutOS (OpenWrt based Linux OS)	
Supported languages	Busybox shell, Lua, C, C++	
Development tools	SDK package with build environment provided	
GPL customization	You can create your own custom, branded firmware and web page application by changing colours, logos, and other elements in our firmware to fit your or your clien needs	
Package Manager	The Package Manager is a service used to install additional software on the device	
Location Tracking		
GNSS	GPS, GLONASS, BeiDou, Galileo and QZSS	
Coordinates	GNSS coordinates via WebUI, SMS, TAVL, RMS	
NMEA	NMEA 0183	
NTRIP	NTRIP protocol (Networked Transport of RTCM via Internet Protocol)	
Server software	Supported server software TAVL, RMS	
Geofencing	Configurable multiple geofence zones	
Input / Output		
Input	1x Configurable digital Input, 0 - 6 V detected as logic low, 8 - 50 V detected as logic high	
Output	1 x Configurable digital Output, Open collector output, max output 50 V, 300 mA	
Events	Email, RMS, SMS	
I/O juggler	Allows to set certain I/O conditions to initiate event	



Power	P	0	W	<i>i</i> e	r
-------	---	---	---	------------	---

Power		
Connector	4-pin industrial DC power socket	
Input voltage range	9 – 50 VDC, reverse polarity protection, surge protection >51 VDC 10us max	
PoE (passive)	Possibility to power up through LAN1 port, not compatible with IEEE802.3af, 802.3at and 802.3bt standards, Mode B, 9 - 50 VDC	
Power consumption	Idle: 5 W, Max: 13 W	
Physical Interfaces		
Ethernet	5 x RJ45 ports, 10/100/1000 Mbps	
I/O's	1 x Digital Input, 1 x Digital Output on 4-pin power connector	
Status LEDs	6 x connection status LEDs, 6 x connection strength LEDs, 10 x Ethernet port status LEDs, 4 x WAN status LEDs, 1 x Power LED, 2 x 2.4G and 5G Wi-Fi LEDs	
SIM	2 x SIM slots (Mini SIM – 2FF), 1.8 V/3 V	
Power	1 x 4-pin power connector	
Antennas	8 x SMA for Mobile, 2 x RP-SMA for Wi-Fi, 1 x SMA for GNNS	
Reset	Reboot/User default reset/Factory reset button	
Other	1 x Grounding screw	
Physical Specification		
Casing material	Anodized aluminum housing and panels	
Dimensions (W x H x D)	132 x 44.2 x 95.1 mm	
Weight	560 g	
Mounting options	DIN rail, wall mount, flat surface (all require additional kit)	
Operating Environment		
Operating temperature	-40 °C to 60 °C	
Operating humidity	10% to 90% non-condensing	
Ingress Protection Rating	IP30	
Regulatory & Type Approvals		
Regulatory	CE, UKCA, RCM, FCC, IC, EAC, UCRF, WEE	



ORDERING

STANDARD PACKAGE*

- RUTM52 Router
- 18 W PSU
- 8 x 5G Mobile antennas (magnetic mount, SMA male)
- 2 x Wi-Fi antennas (magnetic mount, RP-SMA male, 1.5 m cable)
- 1 x GNSS antenna (adhesive, SMA male, 3 m cable)
- Ethernet cable (1.5 m)
- SIM Adapter kit
- QSG (Quick Start Guide)
- · Packaging box

For more information on all available packaging options - please contact us directly.

CLASSIFICATION CODES

HS Code: 851762 **HTS:** 8517.62.00

AVAILABLE VERSIONS

RUTM52 1 *****
EMEA, APAC, Brazil

5G NR NSA: n1, n3, n5, n7, n8, n20, n28,

n38, n40, n41, n77, n78

5G NR SA: n1, n3, n5, n7, n8, n20, n28, n38,

n40, n41, n77, n78

4G (LTE-FDD): B1, B3, B5, B7, B8, B20, B28,

B32

4G (LTE-TDD): B38, B40, B41, B42, B43

3G: B1, B5, B8

RUTM52100000 / Standard package with EU PSU

RUTM52100300 / Standard package

with UK PSU

The price and lead-times for region (operator) specific versions may vary. For more information please contact us.

^{*}Standard package contents may differ based on standard order codes.



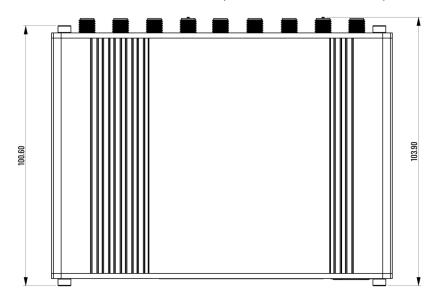
RUTM52 SPATIAL MEASUREMENTS

PHYSICAL SPECIFICATION

Device housing (W x H x D)*	132 x 44.2 x 95 mm
Box (W x H x D):	379 x 315 x 61 mm
	*Housing measurements are presented without antenna connectors and screws; for measurements of other device elements look to the sections below.

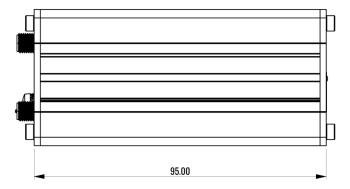
TOP VIEW

The figure below depicts the measurements of device and its components as seen from the top:



RIGHT VIEW

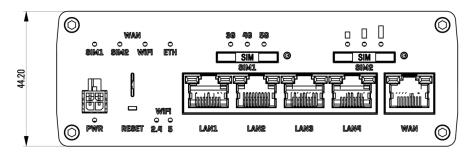
The figure below depicts the measurements of device and its components as seen from the right side:





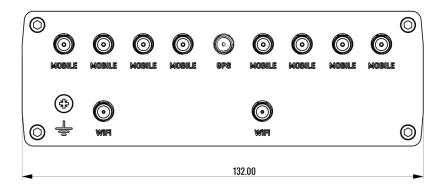
FRONT VIEW

The figure below depicts the measurements of device and its components as seen from the front panel side:



REAR VIEW

The figure below depicts the measurements of device and its components as seen from the back panel side:





MOUNTING SPACE REQUIREMENTS

The figure below depicts an approximation of the device's dimensions when cables and antennas are attached:

